# **PRESS RELEASE**

Tsukuba April 7, 2023

# Study Assesses Risk of Mutation Due to Residual Radiation from the Fukushima Nuclear Disaster

Hereditary risk assessment of Japanese tree species suggests that mutation rates do not significantly increase under the remnant low-dose-rate radiation

Since the March 2011 disaster at the Fukushima Dai-ichi Nuclear Power Plant, there have been concerns regarding the effect of the residual radiation on living organisms. Addressing this concern, researchers from Japan surveyed two Japanese tree species, screening for *de novo* mutations (new genetic alterations) due to the ambient low-dose radiation. Their study suggests that there is no significant increase in the frequency of such mutations among the tree species in the contaminated zones.



Ionizing radiation from nuclear disasters are known to be harmful to the natural environment. The Fukushima Dai-ichi Nuclear Power Plant meltdown that occurred in 2011 is a prominent example of such a disaster in recent memory. Even a decade after the incident, concerns remain about the long-term effects of the radiation. In particular, it is not clear how the residual low-dose radiation might affect living organisms at the genetic level. The brunt of the disaster is usually borne by the floras inhabiting the contaminated areas since they cannot move. This, however, makes them ideal for studying the effects of ionizing radiation on living organisms. Coniferous plants such as the Japanese red pine and fir have, for instance, shown abnormal branching after the Fukushima disaster. However, it is unclear whether such abnormalities reflect genetic changes caused by the prevailing low-dose-rate radiation in the area.

To address this concern, a team of researchers from Japan developed a rapid and costeffective method to estimate the mutation risks caused by low-dose-rate radiation (0.08 to 6.86 µGy h<sup>-1</sup>) in two widely cultivated tree species of Japan growing in the contaminated area. They used a new bioinformatics pipeline to evaluate *de novo* mutations (DNMs), or genetic changes/mutations that were not present earlier or inherited, in the germline of the gymnosperm Japanese cedar and the angiosperm flowering cherry. The study, led by Dr. Saneyoshi Ueno from the Forestry and Forest Products Research Institute, was recently published in the journal *Environment International* and involved contribution from Dr. Shingo Kaneko from Fukushima University. "*People living in the affected areas are worried and need to feel safe in their daily lives,*" says Dr. Kaneko when asked about the motivation behind their study. "*We wanted to clear the air of misinformation regarding the biological consequences of the nuclear power plant accident.*"

For sampling Japanese cedar, the team first measured the radioactive cesium (<sup>137</sup>Cs) levels of the cone-bearing branches. The cones were then used to collect the seeds, which were germinated, and the remaining megagametophytes were used for DNA extraction. For the Japanese flowering cherry, an artificial crossing experiment was performed, followed by seed collection and DNA extraction. The samples were subjected to restriction site-associated DNA sequencing, which compared the DNA sequences present in the offspring seed to those present in the parent. The DNMs were detected using a bioinformatic pipeline developed by the authors.

Interestingly, the team found no DNMs for the Japanese flowering cherry and an average of 0.67 DNMs per megagametophyte sample for the Japanese cedar in the "difficult-to-return" zone. Moreover, the <sup>137</sup>Cs concentration and ambient dose rate did not have any effects on the presence or absence of DNMs in Japanese cedar and flowering cherry. These findings suggested that the mutation rate in trees growing in contaminated areas did not increase significantly owing to the ambient radiation. "Our results also suggest that mutation rates vary across lineages and are largely influenced by the environment," highlights Dr. Ueno.

The study is the first to use DNM frequency for assessing the after-effects of a nuclear disaster. With the number of nuclear power plants increasing globally, there is a growing risk of nuclear accidents. When asked about their study's future implications, Dr. Ueno remarks, "The method developed in our study can not only help us better understand the relationship between genetics and radiation but also perform hereditary risk assessments for nuclear accidents quickly."

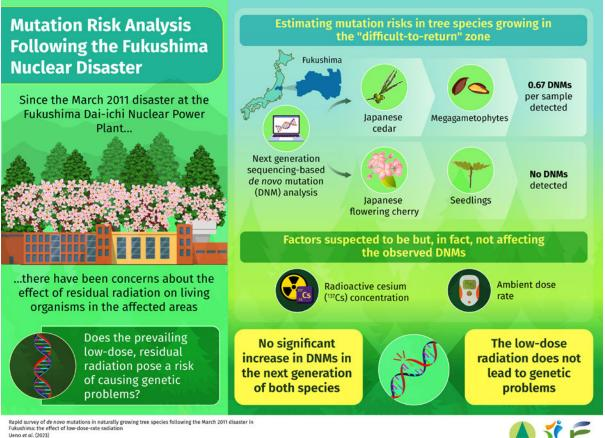
For now, this is as reassuring as it can get.

## Reference

Title of original paper:Rapid survey of *de novo* mutations in naturally growing tree species<br/>following the March 2011 disaster in Fukushima: the effect of low-<br/>dose-rate radiationJournal:Environment InternationalDOI:10.1016/j.envint.2023.107893

## Additional information for EurekAlert

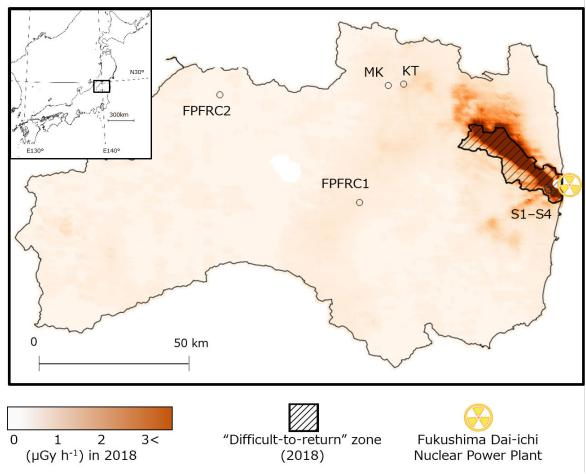
Latest Article Publication Date: Method of Research: Subject of Research: Conflicts of Interest Statement: 21 March 2023 (online) Experimental study Not applicable The authors declare no conflict of interest



Ueno et al. (2023) Environment International | DOI: 10.1016/j.envint.2023.107893

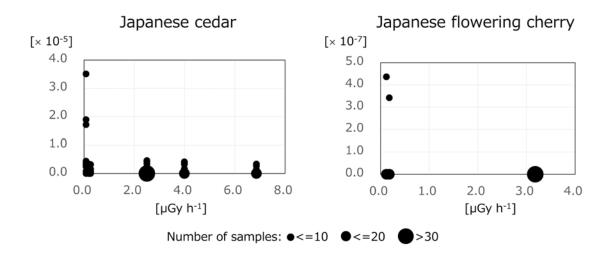
**Title:** Analyzing the effects of low-dose-rate radiation on the next generation tree populations. **Caption:** Residual low-dose radiations from the Fukushima nuclear power plant disaster is not a threat to the tree species growing in the affected areas, finds a new study by researchers from Japan who surveyed *de novo* mutation rates in Japanese cedar and flowering cherry growing in contaminated areas.

Credit: Authors License type: CC BY-NC-ND 4.0 Usage restrictions: Can be used only with attribution



**Title:** Map of sampling sites for two Japanese tree species growing in Fukushima prefecture. **Caption:** Low-dose-rate radiations from the Fukushima nuclear power plant disaster hindered living in the "difficult-to-return" zone, where two tree species were sampled to survey *de novo* mutation frequencies.

Credit: Authors License type: CC BY-NC-ND 4.0 Usage restrictions: Can be used only with attribution



**Title:** Plot of germline *de novo* mutation frequency in two Japanese tree species as a function of ambient radiation dose rate.

**Caption:** Residual low-dose radiations from the Fukushima nuclear power plant disaster is not a threat to the tree species growing in the affected areas, finds a new study by researchers from Japan who surveyed *de novo* mutation rates in Japanese cedar and flowering cherry growing in contaminated areas.

## **Funding information**

This study was funded by the Environment Research and Technology Development Fund (JPMEERF20181004) of the Environmental Restoration and Conservation Agency of Japan, JSPS KAKENHI Grant Number JP18H02229, and the Priority Research Project (foR-A) of Fukushima University.

#### Media contact:

Munenori Yoshizawa Forestry and Forest Products Research Institute munenori@ffpri.affrc.go.jp

#### Expert contact:

Saneyoshi Ueno Forestry and Forest Products Research Institute saueno@ffpri.affrc.go.jp

Shingo Kaneko Fukushima University skane@sss.fukushima-u.ac.jp